

ECOMONDO 8-10 GIUGNO - Difesa del Suolo e della Biodiversità

IL MONDO DEI MICRORGANISMI DEL SUOLO

Una risorsa da valorizzare per proteggere e salvaguardare la salute e la qualità dei suoli agricoli, le produzioni agroalimentari e l'ambiente

Webinar 9 Giugno 2021 - 10:00 - 12:00





Contatti: annamaria.bevivino@enea.it



Italian National Agency for New Technologies, Energy and Sustainable Economic Development

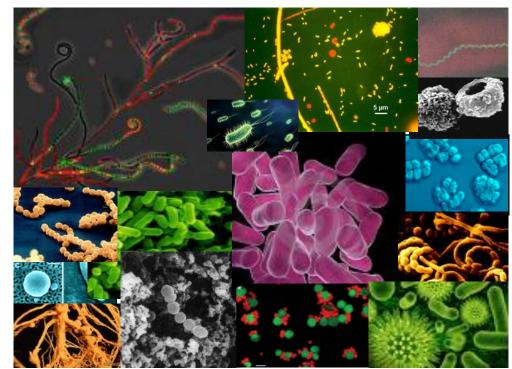
Selezione e valorizzazione dei microorganismi benefici del suolo per un'agricoltura sostenibile: il progetto Horizon 2020 SIMBA

ECOMONDO DIGITAL GREEN WEEKS 8-10 giugno 2021

Annamaria Bevivino, ENEA

Outline of my presentation

- The soil microorganisms: role
 and function
- Strategies to increase crop productivity: the microbiomebased solution
- The SIMBA Project: identification and selection of efficient inoculants
- Preliminary results from Work Package 2
- Ongoing activities



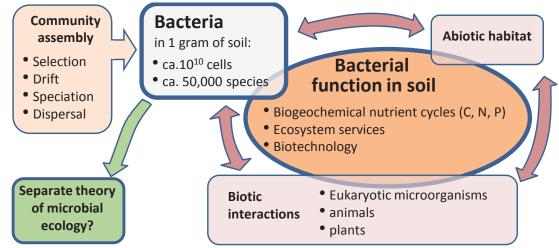


Selezione e valorizzazione dei microorganismi benefici del suolo per un'agricoltura sostenibile: il progetto H2020 SIMBA, ECOMONDO 9 giugno 2021



The world beneath our feet

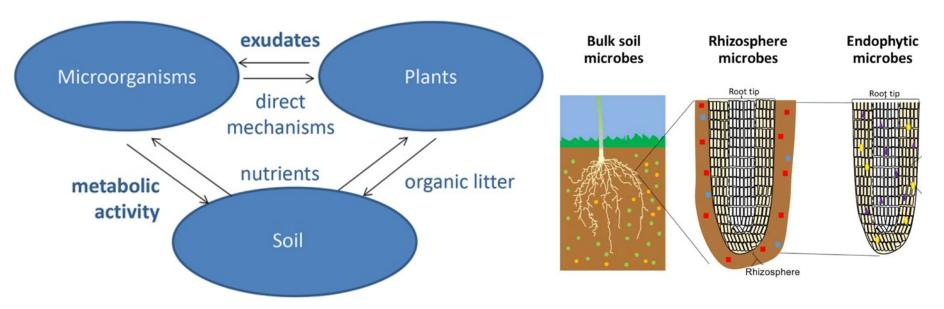
- Millions of microorganisms live and reproduce in a few grams of soil
- Microorganisms directly contribute to the biological fertility of soil
- They also play a central role in decomposing organic matter, in determining the release of mineral nutrients, and in nutrient cycling
- Changes in soil microbial community may directly affect soil ecosystem function, particularly carbon and nitrogen cycling





Modified from Johannes Sikorski 2015, The Prokaryotic Biology of Soil, Soil Organisms 87, 1-28

The link between soil, microorganisms and plants



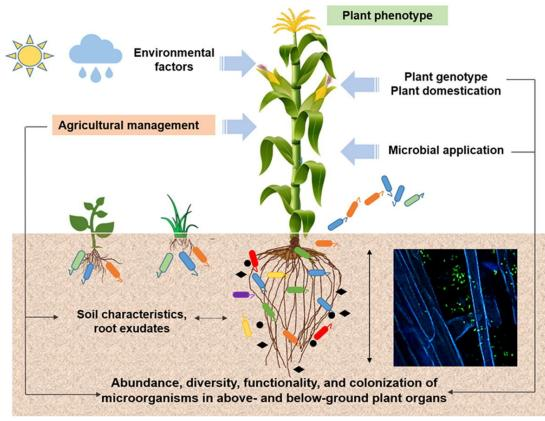
Jacoby et al. Front Plant Sci. 2017; 8:1617

Backer et al. (2018) Front. Plant Sci. 9:1473



Selezione e valorizzazione dei microorganismi benefici del suolo per un'agricoltura sostenibile: il progetto H2020 SIMBA, ECOMONDO 9 giugno 2021


How to increase crop productivity and soil fertility?



Compant et al., 2019 J Adv Res 19:29-37

- Understanding soil-root microbiome diversity and function to uncover novel microbes that can be used as biofertilisers and biopesticides
- Promoting crop-microbe associations through the development and optimisation of microbial inocula
- Enhancing beneficial soil microbiome diversity and function through optimising soil management methods

How to increase crop productivity and soil fertility?



Compant *et al.*, 2019 *J Adv Res* 19:29-37

- Understanding soil-root microbiome diversity and function to uncover novel microbes that can be used as biofertilisers and biopesticides
- Promoting crop-microbe associations through the development and optimisation of microbial inocula
- Enhancing beneficial soil microbiome diversity and function through optimising soil management methods

THE SIMBA PROJECT

- Moving towards a more sustainable production system is one of the major challenges for the European Union food industry.
- The main goal of Horizon 2020 SIMBA project is to take advantage of microbiome support at all levels of the food chain.
- In this view, soil microbial applications appear a promising tool capable to foster a significant increase in crop yield and quality.
- https://vimeo.com/539607004



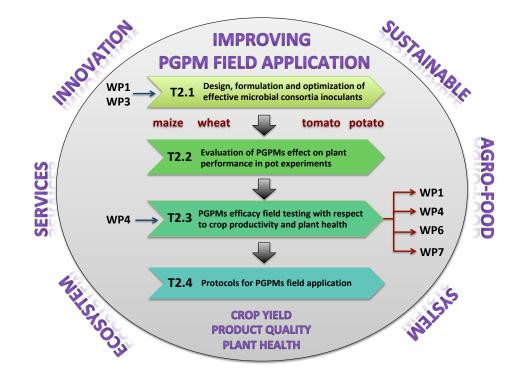
This project has received funding from the European Union's Horizon 2020 research and innovation programme under grant agreement No. 818431 (SIMBA). This output reflects only the author's view and the Research Executive Agency (REA) cannot be held responsible for any use that may be made of the information contained therein.



@SIMBAproject_EU www.simbaproject.eu

WP2 – Improvement of PGPMs field applications efficacy and reproducibility





Main Objective:

to exploit the full potential of
 Plant Growth-Promoting
 Microorganisms (PGPMs)
 for sustainable crop
 production by optimising the
 efficacy and reproducibility of
 field applications.



This project has received funding from the European Union's Horizon 2020 research and innovation programme under grant agreement No. 818431 (SIMBA). This output reflects only the author's view and the Research Executive Agency (REA) cannot be held responsible for any use that may be made of the information contained therein.

@SIMBAproject_EU www.simbaproject.eu

2.1 Design, formulation and optimization of Plant Growth-Promoting Microbes (PGPMs) for their use as microbial consortia inoculants



www.simbaproject.eu

AIM OF THE PRESENT WORK:

Identify efficient microbial formulations to be applied as bioinoculants in arable crops in Italy and Germany, i.e. **WHEAT, MAIZE, POTATO and TOMATO**



- ✓ To improve soil fertility and functionality
- \checkmark To enhance plant resistance to abiotic and biotic stresses
- ✓ To improve plant productivity for the the sustainable use of soil in different European farming system

🔰 @SIMBAproject EU



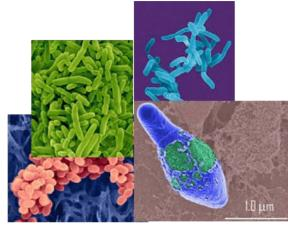
This project has received funding from the European Union's Horizon 2020 research and innovation programme under grant agreement No. 818431 (SIMBA). This output reflects only the author's view and the Research Executive Agency (REA) cannot be held responsible for any use that may be made of the nformation contained therein.

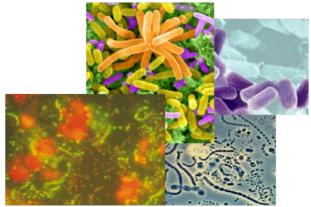
How to choose efficient inoculants?



- The use of efficient inoculants is considered an important strategy for increasing crop productivity and reducing chemical inputs in agriculture
- When considering inoculation with PGPM, the first objective is to find the best bacteria available and to identify the best delivery method which determines the potential success of the inoculant

?





Microbial consortia

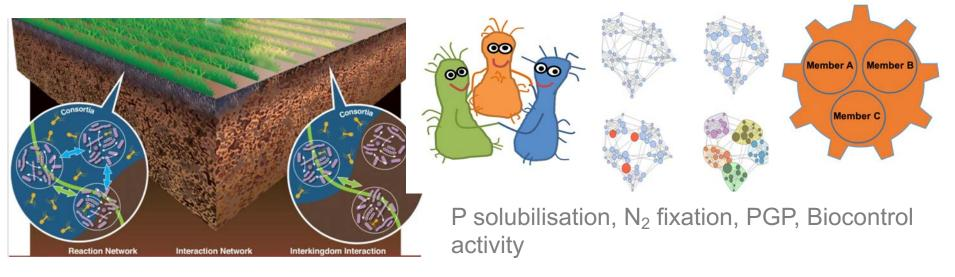


Single inoculants

Microbial consortia for sustainable agriculture



Microbial consortia have a higher potential to increase plant growth-promoting (PGP) effects compared to single inoculants



«microbial consortia" means not only living together but also labour division, leading to increased community efficiency and productivity.







Article

Identification of Beneficial Microbial Consortia and Bioactive Compounds with Potential as Plant Biostimulants for a Sustainable Agriculture

Silvia Tabacchioni ^{1,†}, Stefania Passato ², Patrizia Ambrosino ², Liren Huang ³, Marina Caldara ⁴, Cristina Cantale ^{1,†}, Jonas Hett ⁵, Antonella Del Fiore ¹, Alessia Fiore ¹, Andreas Schlüter ³, Alexander Sczyrba ³, Elena Maestri ⁴, Nelson Marmiroli ⁴, Daniel Neuhoff ⁵, Joseph Nesme ⁶, Søren Johannes Sørensen ⁶, Giuseppe Aprea ¹, Chiara Nobili ¹, Ombretta Presenti ¹, Giusto Giovannetti ⁷, Caterina Giovannetti ⁷, Anne Pihlanto ⁸, Andrea Brunori ¹ and Annamaria Bevivino ^{1,*}



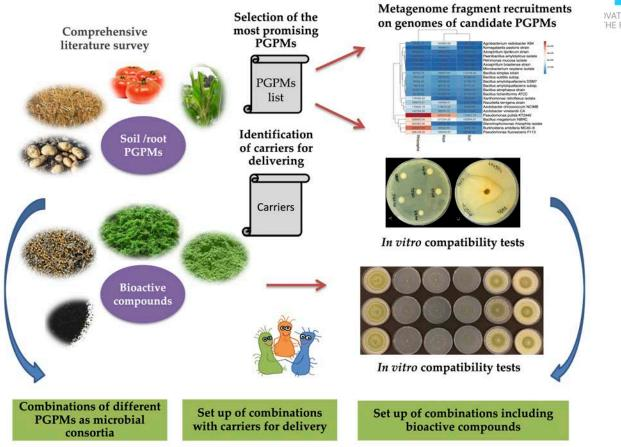
This project has received funding from the European Union's Horizon 2020 research and innovation programme under grant agreement No. 818431 (SIMBA). This output reflects only the author's view and the Research Executive Agency (REA) cannot be held responsible for any use that may be made of the information contained therein.

@SIMBAproject_EU www.simbaproject.eu

Experimental design

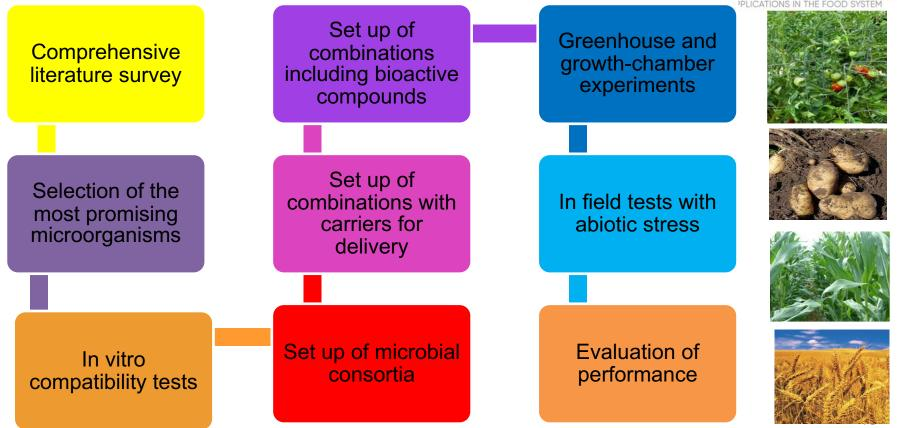






BOTTOM-UP APPROACH





	Microorganism	Strain	Origin	Country of isolation	Properties
	Acaulospora morrowiae	CL290	Rhizosphere	STATI UNITI	Properties
	Agrobacterium radiobacter	r AR 39	soil near peach tree	Ascoli Piceno, IT	biocontrol / PGP
	Agrobacteriani radiobacter Azospirillum brasiliense	CD/ATTC 29710	Cynodon dactylon rhizosphere	USA	N-fixation
	Azospirillum brasiliense	NCCB 78036	soil under soy field	India	N-fixation
	Azospirillum lipoferum	CRT1	field grown maize	FR	N-fixation
	Azotobacter chroococcum	76A	soil	South IT	Nitrogen fixation
	Azotobacter chroococcum	DSM 2286	unknown	unknown	Nitrogen fixation
	Azotobacter chroococcum	LS132	Rhizosphere	South IT	N-fixation
	Azotobacter chroococcum	LS152	Rhizosphere	South IT	N-fixation
icro	Parimacter chroococcum		Origin unknown	Country of isolation	Property and a
	a maanabuider vinelandii	CL290 DSM 2289	Rhizospheteknown	STATI UNHRihown	RGflxation
,	m radiobailles sp.		near peachapedeafs	Ascoli Ricolighi Pino, IT	biocbineoty/##PGP
		ATTC 29710BA41 Cynodol	dacty heating each and a second a second and a second	Country of Isolation Assolit Piceno, IT	httpp://PGP
mu əra	in broshjensk i referiore		auccyron mittegen infected soil	STATI UNITAE	hid Catrol/PGP
rillu ium	radiobacter P	R 39 soil	ear peach tree	Ascoli Piceno, IT	alaba biocontrol PGP
irilli	radiobacter Paanus amyloquefaciens	CRT1 LMG 9814 fi	ld grown maisen	IR UK	alpha-amytes alpha-glucosidase, iso-
	r chroococcum	76A	soil	South IT	Nitrogen fixation
um acte	lip.ojerillus licheniformis (2011 PS1/1 Sol	dgrown iffalizesphere	FR South IT	Indole activitization
acte	Chroseocean	LS132 For41 fiel	a grown maizesphere	South IT	made acquiry aquint of production
er ci	roococcum	76A 22205 PMC 1855	Soll Rhizosphere	South IT	Nitrogen fixation
er ci	ron Bacillus megateriumosi	M 2286 PMC 1855	unknown	unknown	Nit Resolution
TC	or unelantii	122 LIVIG 24415	thizosphere	South IT	N-fixation
r c	roococcum	103 R49556	hizospilere	Supplifier the	Poryperproduction
	ing sphacillul subtilis	6-5	unknown .		PGP/ Uniconstanting Reference
s an	irpococcum Woquetaciens	MG 73170	eat rhizosphere Forest soil	Ascoli Piceno, IT	
	yloquefaciens Sp. Bacillus subtilis t	and the second se	athogen infested soil Grape leats soil	DE Ascoll PiceBeuddor	biocontrol/PGP
			at rhf20sphperpper	Ascoli Picamknidwn	alpha-amylase, alpha-gucosidase, iso
Tryn	qaejanaanaa subtiiis t	030-142 WIN	at mzospnæepper	ASCOIL PTCBIIIIGNOWN	amWaserBroukReitentrol
	atrophaeus	ABI02A		Berlin, DE	PGP
Hşi	, Burknolaena ambijaria Guerria Gigdispora gigantea	0 9814 pater	Rhizosphere Rhizosphere Rhizosphere	South IT STATI UNITI	alphaoamylase oalp(jäjäjysosidaseniso-
lus i	negaterium	M3 PA125	nice	unknown	aluhaanvian aluhariyoosidananiso- anyiase production
lat I	Rebatensum A	MAZA855	unknown	Herke-RE	P-soluplisation
cillu	s pumilus	MG 24415	soil	Ecuador	PGP
		R49538	unknown	Ecuador	PGP/IAA production
		ZB24 WG		Berlin, DE	PGP
		G 24415	soil	Ecuador	PGP PGP/ biocontrol against Rhizoctonia
		19538 ³⁷⁰	Forest soli unknown	Ecuador	PGP/ biocontrol against Rhizoctonia PGP/IAda and duction
_					
		VIG 24418	soil	Ecuador	PGP
		05U-142 BB23/T4d	pepper, soil	unknovazio, IT	PGP/ bindingganganggangganggangganggangganggangga
olde	ria ampilarila terrigena	MCI7 FS152 M	aize rhizosphere	Lazio, Seuth, IT	Phytase activite spectrophore production
Hae	Hatiliabifaria PHNAS		aizesphere	Ecuppior	PGP
spod	ubgilistreptomyces sp. OS		Rhizosphere Rhizosphere	sminonia, IT	N-fixation Holontrol
eria	Trichoderma gamsii	005500 6085 Ma	uncultivated sol	ctazin Mitt	biogontrol
	amplingering and anzionen.	0mG-08	Orchid roots	Bernburg, DE	P- solubilisation
		R47065		Foundar	P colubilization
	acillus sp		unknown	Ecuador	PGP/IAA production
	ildeseatronica Frichoaerina harzianum		Grass son and rhizosphere	SCASedian Piceno, IT	Nitrogenalpeation
taal	is prenotien sisharzianum ^E	<mark>ም፰፼፼5</mark> 3§54.33/ATCC 4819፻ ^a	pe rhizaispherg _{oil}	Ascolia⊵ioeinogij	chitinase production, biocontrol
ilana	illerel parascons R/	170854 Suga	n Indeterminia osphere	HistelandorDK	PGP /hiphontmiliction

List of PGPMs

BIOFECTOR PROJECT (FP7-KBBE/2012-2017)

VALORAM PROJECT (FP7-KBBE/ 2007-2013)

- A total of 46 microbial strains were selected: bacteria, mychorrizae and fungi
- 26 out of 46 microbial strains resulted available
- available strains were crosschecked to evaluate their compatibility

Bacteria-bacteria compatibility assays SIMBA

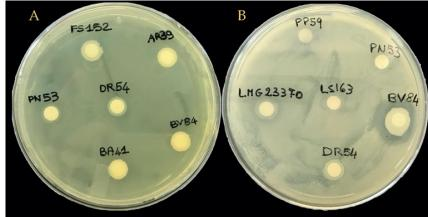
brasilense ATCC 29710 brasilense NCCB 78036 chroococcum DSM 2286 amyloliquefaciens LMG amyloliquefaciens BA41 pumilus LMG 24415 chroococcum LS132 chroococcum LS136 subtilis LMG 23370 ubtilis LMG 24418 ambifaria LMG1135 tropica MDIIIAzo23 seudomonas sp. PN53 vinelandii DSM 228 nbifaria LMG1135 anadensis A23/T3 licheniformis PS141 atilis BB23/T4d radiobacter AR39 fluorescens DR54 tcillus spp. BV84 ambifaria MCI7 pastoris PP59

 microorg

 agar diffu

 agar diffu

Pairwise compatibility among microorganisms using the modified agar diffusion method on NA plates.



Strain

A. radiobacter AR39

A. brasilense ATCC 29710 A. brasilense NCCB 78036 A. chroococcum DSM 2286 A. chroococcum LS132 A. chroococcum LS136

A. vinelandii DSM 2289

nc

Bacillus spp. BV84 B. amyloliquefaciens BA41 B. amyloliquefaciens LMG 9814

B. licheniformis PS141

B. pumilus LMG 24415

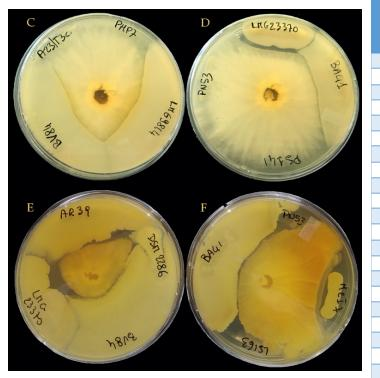
B. subtilis LMG 23370 B. subtilis LMG 24418

B. ambifaria LMG11351 B. ambifaria MCI7

K. pastoris PP59 P. tropica MDIIIAzo225 Pseudomonas sp. PN53 P. fluorescens DR54 P. granadensis A23/T3c R. aquatilis BB23/T4d R. terrigena FS152

Dual compatibility test among bacteria and fungi





Bacteria	T. harzianum ATCC 48131	T. harzianum TH01
Azotobacter brasilense ATCC 29710	nc	+
Azospirillum brasilense NCCB 78036	-	+
Azotobacter chroococcum DSM 2286	-	nc
Azotobacter chroococcum LS132	+	+
Agrobacterium radiobacter AR39	-	-
Azotobacter chroococcum LS163	-	+
Azotobacter vinelandii DSM 2289	+	+
Bacillus sp. BV84	-	+
Bacillus amyloliquefaciens BA41	-	-
Bacillus amyloliquefaciens LMG 9814	-	-
Bacillus licheniformis PS141	+	+
Bacillus pumilus LMG 24415	-	-
Bacillus subtilis LMG 23370	-	-
Bacillus subtilis LMG 24418	-	-
Burkholderia ambifaria LMG 11351	-	-
Burkholderia ambifaria MCI7	-	-
Komagataella pastoris PP59	+	+
Paraburkholderia tropica MDIIIAzo225	+	nc
Pseudomonas sp. PN53	-	+
Pseudomonas granadensis A23/T3c	+	+
Pseudomonas fluorescens DR54	+	nc
Ranhella aquatilis BB23/T4d	-	+ 10

Multifunctional synthetic microbial consortia

MC Microorganisms

- A Azotobacter chrococcum LS132 Bacillus licheniformis PS141 Komagataella pastoris PP59 Pseudomonas granadensis A23/T3c Paraburkholderia tropica MDIIIAzo2225 Trichoderma harzianum TH01
- B Azotobacter vinelandii DSM 2289
 Bacillus amyloliquefaciens LMG 9814
 Bacillus sp. BV84
 Pseudomonas fluorescens DR54
 Rahnella aquatilis BB23/T4d
- C Azotobacter chrococcum LS132 Bacillus amyloliquefaciens LMG 9814 Burkholderia ambifaria MCI7 Rahnella aquatilis BB23/T4d Pseudomonas fluorescens DR54

Three microbial consortia inoculants named MC A, MC_B, and MC_C were developed in which a specific function was represented by at least one member

- nitrogen fixation
- P-solubilisation
- biocontrol
- amylolytic activity
- auxin or auxin-like compounds production

The use of bioactive compounds



 To reinforce the inoculum and favour plant growth under greenhouse and field conditions, bioactive compounds were considered







MDPI

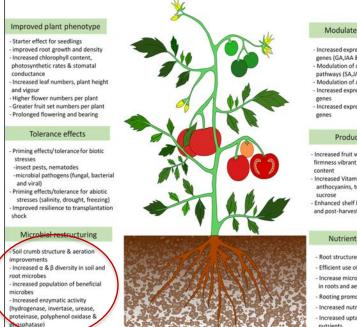
Seaweed extracts, Humic substances, Agroindustrial residues, Plant-derived protein hydrolysate



Review

Biostimulant Properties of Seaweed Extracts in Plants: Implications towards Sustainable Crop Production

Plants 2021, 10, 531. https://doi.org/10.3390/plants10030531



Modulated pathways

 Increased expression of phytohormone genes (GA,IAA & CK)
 Modulation of defense signalling pathways (SA,IA & ET)
 Modulation of ABA mediated signalling
 Increased expression of flowering-related genes
 Increased expression of root transporter genes


Produce Quality

 Increased fruit weight and flesh thickness & firmness vibrant colour and higher mineral content
 Increased Vitamin C, TSS, total phenols, anthocyanins, total protein, fructose & sucrose
 Enhanced shelf life, minimized fruit browning and post-harvest infestation

Nutrient Acquisition

Root structure alteration
 Efficient use of soil water
 Increase micro/macro mineral content
 in roots and aerial plant tissues
 Rooting promotion in cuttings
 Increased nutrient use efficiency
 Increased uptake of macro and micro
 nutrients

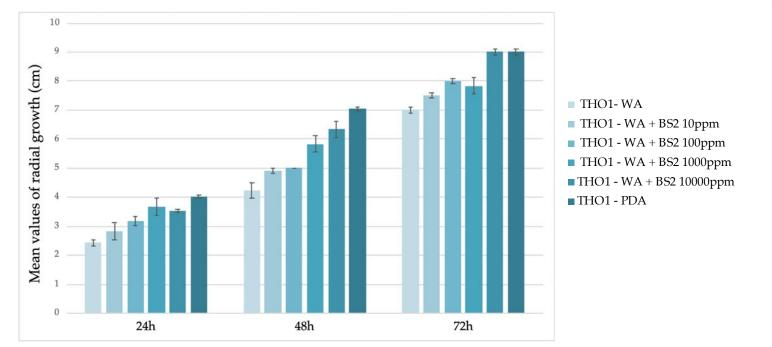
In vitro test single microorganism- bioactive compounds



- Agro-industrial residues
- Plant-derived protein hydrolysate

 bioactive compounds can promote the growth of beneficial microorganisms

Prebiotic effect of BS2 (cell-wall protein hydrolysate) on *T. harzianum* TH01 growth in starvation conditions



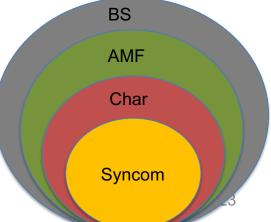
Overall, *in vitro* results showed that the presence of bioactive compound BS2 fostered a rapid increase of the number of beneficial microorganisms in starvation conditions, favouring the colonization and survival of strains under greenhouse and field conditions.

Conclusions



- Three main synthetic microbial consortia, common to all four crops, composed by bacteria, yeast and fungi with different functionalities, were identified
- Bioactive compounds are promising in favouring the colonization and survival of the microbial inoculants under greenhouse and field conditions
- Preliminary results of ongoing activities suggest that MC, applied alone or in combination with char and/or Arbuscolar Mycorrhizal Fungi, can improve yield and quality of crop plants


Exploiting the efficacy in greenhouse and field trials of the combined MC-bioactive compounds, as well as their overall ecological impact on the native soil microbiome, will permit to define new plant biostimulants for a more sustainable and resilient agriculture.



Work in progress



- Greenhouse experiments and field trials in Italy and Germany
- Evaluation of the effect of PGPMs application on the soil/rhizosphere microbiome
- The identification of a spectrum of metagenomic biomarkers (taxa, SNPs and metabolic modules) to be exploited as bioindicators of soil quality and fertility



Maize in Italy

Drone pictures from the experimental farm Wiesengut (Germany.



Thank you!

CONTACT US:

Head of AgriFood Sustainability, Quality and Safety ENEA Laboratory

SIMBA WP2 Leader

Annamaria Bevivino

annamaria.bevivino@enea.it

Communications Jane Maher jane@aquatt.ie

Project Coordinator Anne Pihlanto anne.pihlanto@luke.fi





